

1

Wisconsin Top Ten Federal Health Citations 2016

Rank	State Rank 2015	Tag	Description of Regulation	Number of Citations	Number of Cites at Harm or IJ
1	2	F323	Facility is free of hazardous environment/supervision and assistive devices to prevent accidents	219	50
2	1	F441	Infection control program designed to prevent the development and control the spread of infection	192	2
3	3	F314	Services and treatment to prevent and/or to heal pressure ulcers	183	40
4	5	F371	Food stored, prepared, distributed, and served in a manner that prevents foodborne illness		
5	4	F225	Report and investigate allegations of abuse, mistreatment, neglect and misappropriation	154	5
6	6	F309	Care and services to attain/maintain highest practicable level of well- being	142	42
7	8	F425	Pharmaceutical services ensure accurate acquiring and dispensing of medications	127	2
8	9	F315	Care and services to restore as much normal bladder function as 116 possible		3
9	7	F329	Each resident's drug regimen is free of unnecessary drugs	102	2
10	NEW	F226	Develop and implement policies and procedures prohibiting abuse	82	3

Western Regional Office (WRO) Top Ten Federal Health Citations 2016

Rank	WRO Rank 2015	Tag	Description of Regulation	Number of Citations	Number of Cites at Harm or IJ
1 (tied)	3	F323	Facility is free of hazardous environment/supervision and assistive devices to prevent accidents	52	11
1 (tied)	2	F441	Infection control program designed to prevent the development and control the spread of infection	52	0
3	4	F371	Food stored, prepared, distributed, and served in a manner that prevents foodborne illness	42	1
4	6	F309	Care and services to attain/maintain highest practicable level of well- being 37		12
5	1	F280	Periodically review and revise the 34 plan of care		0
6	9	F314	Services and treatment to prevent and/or to heal pressure ulcers	31	11
7	7 (tied)	F225	Report and investigate allegations of abuse, mistreatment, neglect and misappropriation	27	0
8 (tied)	10	F279	Develop comprehensive plan of care	24	0
8 (tied)	7 (tied)	F329	Each resident's drug regimen is free of unnecessary drugs	24	0
10	NEW	F315	Care and services to restore as much normal bladder function as possible	22	0

Southern Regional Office (SRO) Top Ten Federal Health Citations 2016

Rank	SRO Rank 2015	Tag	Description of Regulation	Number of Citations	Number of Cites at Harm or IJ
1	1	F323	Facility is free of hazardous environment/supervision and assistive devices to prevent accidents	48	14
2	2	F225	Report and investigate allegations of abuse, mistreatment, neglect and misappropriation	39	4
3	7	F314	Services and treatment to prevent and/or to heal pressure ulcers	37	10
4	3	F441	Infection control program designed to prevent the development and control the spread of infection	33	0
5	8	F371	Food stored, prepared, distributed, and served in a manner that prevents foodborne illness		0
6	9 (tied)	F309	Care and services to attain/maintain highest practicable level of well- being	29	10
7	4 (tied)	F425	Pharmaceutical services ensure accurate acquiring and dispensing of medications	28	0
8	4 (tied)	F329	Each resident's drug regimen is free of unnecessary drugs	26	0
9	4 (tied)	F157	Consult promptly with physician following significant condition change	24	2
10	9 (tied)	F282	Services provided by qualified personnel in accordance with the plan of care	23	0

Southeastern Regional Office (SERO) Top Ten Federal Health Citations 2016

Rank	SERO Rank 2015	Tag	Description of Regulation	Number of Citations	Number of Cites at Harm or IJ
1	1	F323	Facility is free of hazardous environment/supervision and assistive devices to prevent accidents	72	18
2	4	F314	Services and treatment to prevent and/or to heal pressure ulcers	68	16
3	3	F309	Care and services to attain/maintain highest practicable level of well- being	ighest practicable level of well- 53	
4	2	F225	Reporting and investigating allegations of abuse, mistreatment, neglect and misappropriation	48	1
5 (tied)	5	F441	Infection control program designed to prevent the development and 39 spread of infection		1
5 (tied)	7 (tied)	F514	Documentation meets professional standards	39	0
7	NEW	F371	Store, prepare, and serve food under sanitary conditions	37	0
8	7 (tied)	F425	Pharmaceutical services ensure accurate acquiring and dispensing of medications	34	1
9 (tied)	NEW	F315	Services to restore normal bladder function and prevent infection	33	2
9 (tied)	6	F329	Each resident's drug regimen is free of unnecessary drugs	33	2



Northern Regional Office (NRO) Top Ten Federal Health Citations 2016

Rank	NRO Rank 2015	Tag	Description of Regulation	Number of Citations	Number of Cites at Harm or IJ
1	1 (tied)	F371	Food stored, prepared, distributed, and served in a manner that prevents foodborne illness	28	2
2	1 (tied)	F441	Infection control program designed to prevent the development and control the spread of infection	20	0
3	3 (tied)	F315	Care and services to restore as much normal bladder function as possible	15	1
4	8 (tied)	F425	Pharmaceutical services ensure accurate acquiring and dispensing of 14 medications		0
5 (tied)	6	F314	Services and treatment to prevent and/or to heal pressure ulcers		1
5 (tied)	NEW	F332	Free of medication error rates of 5% or higher	13	0
7	7	F323	Facility is free of hazardous environment/supervision and assistive devices to prevent accidents	11	2
8	3 (tied)	F309	Care and services to attain/maintain highest practicable level of well- being	10	4
9	5	F329	Each resident's drug regimen is free of unnecessary drugs	8	0
10	10 (tied)	F225	Report and investigate allegations of abuse, mistreatment, neglect and misappropriation	7	0



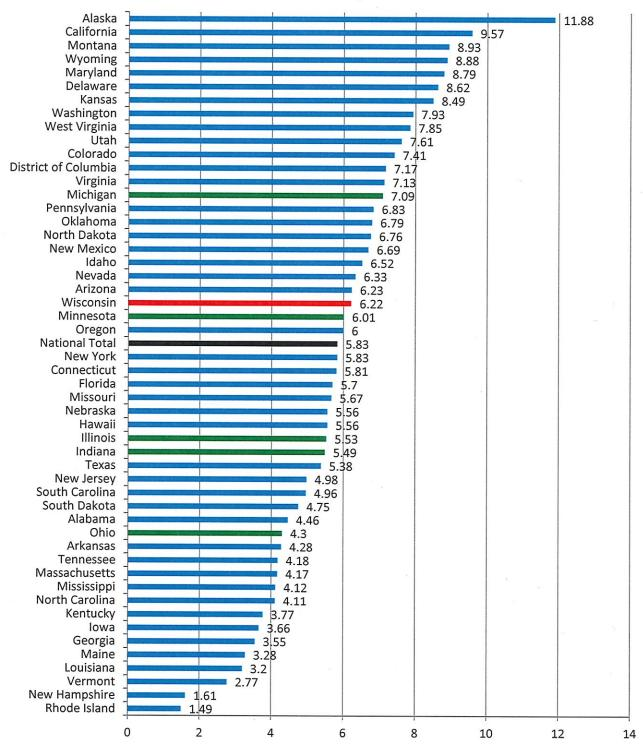
6

Northeastern Regional Office (NERO) Top Ten Federal Health Citations 2016

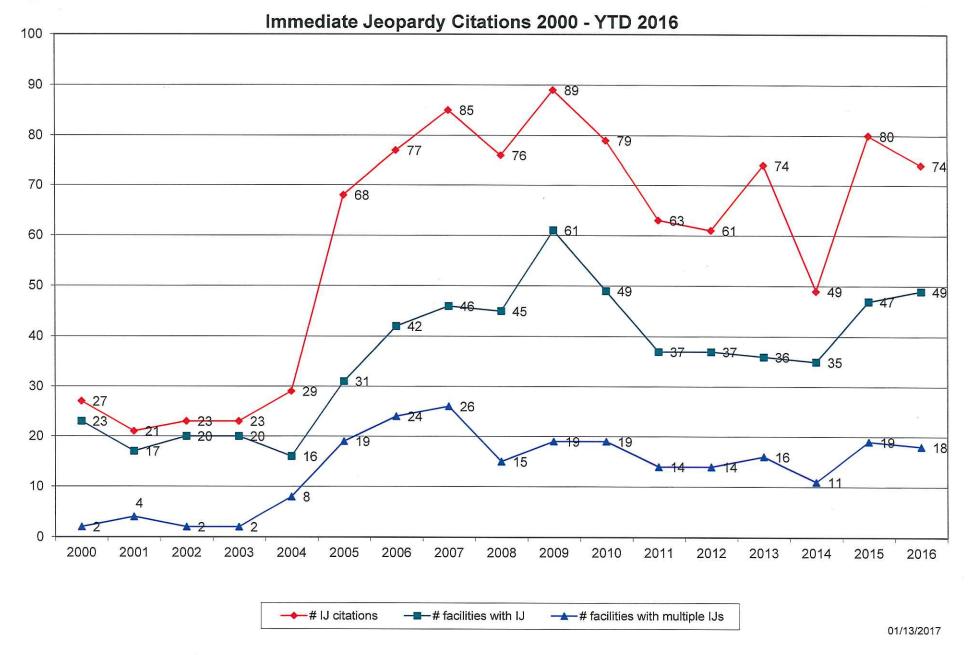
Rank	NERO Rank 2015	Tag	Description of Regulation	Number of Citations	Number of Cites at Harm or IJ
1	2	F441	Infection control program designed to prevent the development and control the spread of infection	48	1
2	4	F315	Care and services to restore as much normal bladder function as possible	40	0
3	7	F323	Facility is free of hazardous environment/supervision and assistive devices to prevent accidents	acility is free of hazardous nvironment/supervision and ssistive devices to prevent 36	
4 (tied)	5	F371	Food stored, prepared, distributed, and served in a manner that prevents foodborne illness	35	0
4 (tied)	6	F425	Pharmaceutical services ensure accurate acquiring and dispensing of medications	35	1
6	1	F314	Services and treatment to prevent and/or to heal pressure ulcers	34	2
7	3	F225	Report and investigate allegations of abuse, mistreatment, neglect and misappropriation	33	0
8	9	F226	Develop and implement policies prohibiting abuse	30	0
9 (tied)	NEW	F332	Free of medication error rates of 5% or higher	20	0
9 (tied)	NEW	F334	Offer influenza and pneumococcal immunizations	20	1

Average Number Federal Health Citations per Recertification Survey First Half 2016

Source: S&C PDQ data





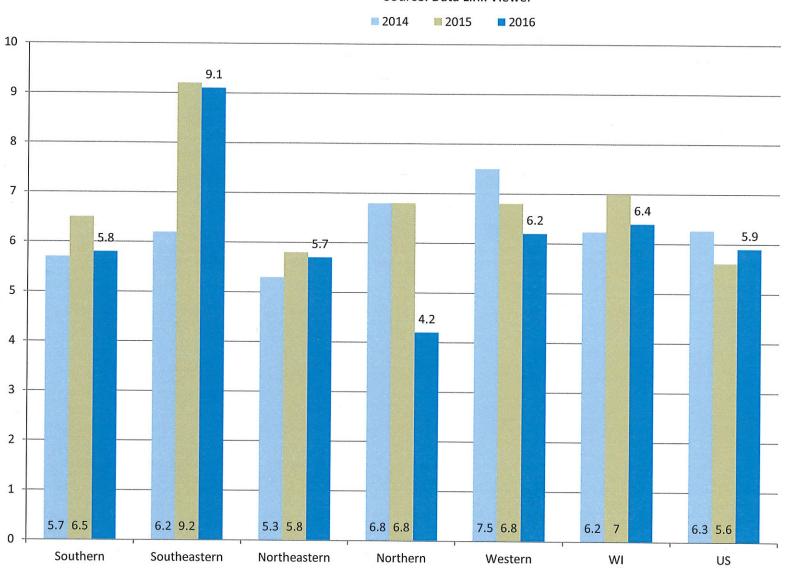


9



Rank	State Rank 2015	Тад	Description of Regulation	Number of Citations
1	1	K62	Maintenance/inspection/testing of sprinkler system	134
2	3	K147	Electrical wiring in accordance with National Electrical Code 9-1.2	100
3	2	K50	Quarterly fire drills held on each shift	89
4	8	K18	Fire doors resist passage of smoke	73
5	10	K144	Inspection and testing of generators	72
6 (tied)	5	K29	Protection of hazardous areas	67
6 (tied)	7	K52	Testing and maintenance of fire alarm system	67
8	4	K38	Exit access is readily accessible	64
9	9	K25	Smoke barriers provide at least one hour fire resistance	57
10	6	K56	Installation of automatic sprinkler system	55

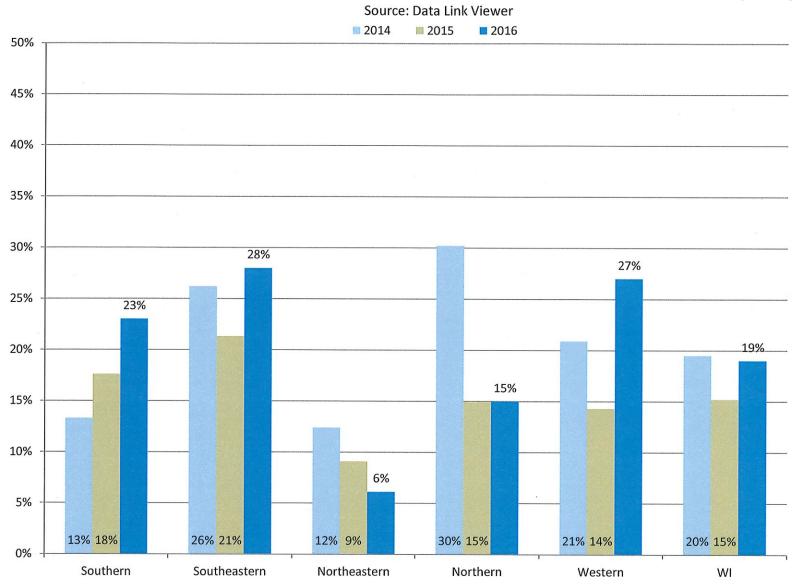
Average Number Federal Health Citations per Recertification Survey



Source: Data Link Viewer

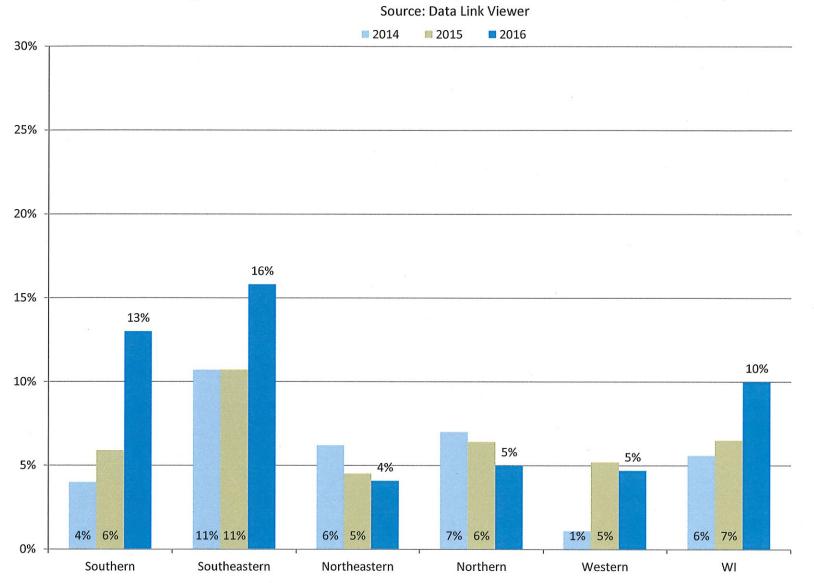


Percentage of Recertification Surveys with Findings of Harm or Jeopardy





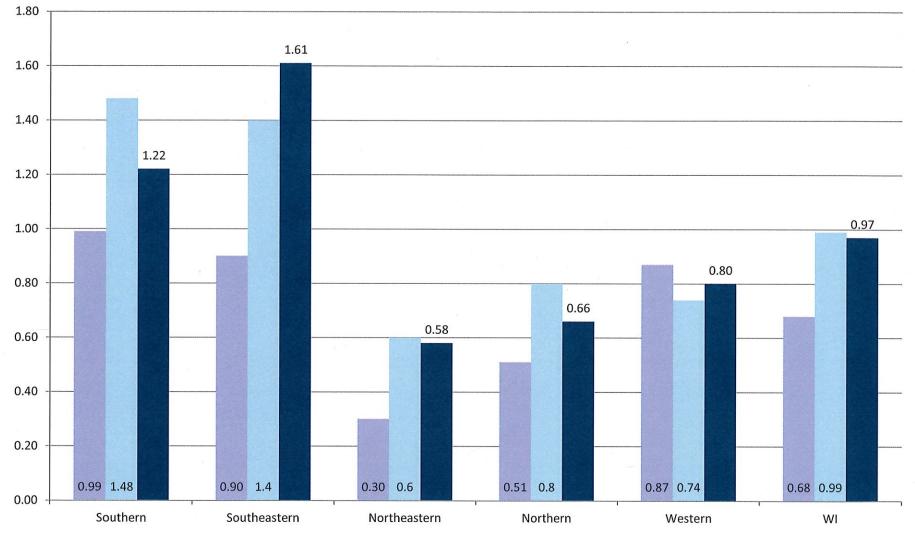
Percentage of Recertification Surveys with Substandard Quality of Care



Average Number Federal Health Citations per Complaint Survey

Source: Data Link Viewer

2014 2015 2016



Percentage of Complaint Surveys with Finding of Harm or Jeopardy Source: Data Link Viewer

2014 2016 2015 20% 18% 18% 16% 14% 13% 12% 11% 10% 10% 8% 6% 6% 4% 2% 2% 13% 17% 6% 13% 6% 2% 3% 7% 10% 6% 13% 8% 0% Southern Southeastern Northeastern Northern WI Western

Percentage of Complaint Surveys with Substandard Quality of Care

